



COVID-19 Vaccination Uptake in Ireland Weekly Report

Week 8 2022 (week ending Sunday 27th February 2022)

Key highlights of % uptake to date:

• Fully vaccinated:

18+ years: 95.0% 12-17 years: 76.9% 5-11 years: 16.6%

 Booster / immunocompromised: 18+ years: 73.5%

Data relating to vaccinations are continually being updated as new individuals are registered, vaccinations take place and data cleaning is undertaken. Data presented here relate solely to data extracted from HSE COVID-19 Integrated Information Services (IIS) data lake environment at the specified time.

Slides prepared by the Health Protection Surveillance Centre 3rd March 2022

Background



Authorised COVID-19 vaccines in Ireland are

- Comirnaty (Pfizer/BioNTech)
- Spikevax (formerly COVID-19 Vaccine Moderna)
- Vaxzevria (formerly COVID-19 Vaccine AstraZeneca)
- COVID-19 Vaccine Janssen
- The primary vaccination programme commenced in
 - December 2020 for adults
 - August 2021 for 12-17 year olds
 - January 2022 for 5-11 year olds
- Booster and immunocompromised additional doses were administered from the end of September 2021 onwards

Further information on vaccines recommended by the National Immunisation Advisory Committee (NIAC) is located at NIAC website <u>covid19.pdf (hse.ie)</u>

Methods for vaccination uptake calculation

- Data were provided by HSE Office of the Chief Information Officer (OCIO) based on data in the IIS data lake environment
- Data presented includes COVAX (COVID-19 vaccination information system) registered vaccinations and GP and pharmacy administered vaccinations
- Overall population uptake is calculated based on CSO population estimates* of 2021 (April 2021/H1)
 - n=4,963,363 total
 - n=4,634,508 for eligible 5+ year olds
 - n=4,152,710 for eligible 12+ year olds
 - n=3,745,527 for adults/18+ year olds
- Due to the estimated nature of the estimated total population sizes from the CSO in 2021 and some data quality issues a tolerance of + /- 2% should be applied to any age group uptake data
- Where county and/or age group calculation of estimated uptake exceeds 100% due to unidentified data quality issues or where the numerator exceeds the population estimate/denominator then the uptake will be rounded to 99.9% (unless otherwise indicated in the report)

hps

Definitions



Fully vaccinated

Individuals who have completed a vaccination schedule based on vaccine brand (two doses of a two dose schedule and one dose of a one dose schedule)

Partially vaccinated

Individuals who have received a single dose of a two dose schedule

Additional immunocompromised dose

Additional dose administered to an individual on a three dose primary schedule due to immunocompromising condition or treatment

Booster dose

Additional doses administered to people who have completed a primary vaccination schedule (fully vaccinated)

Percentage COVID-19 vaccination uptake of eligible population* by age group and vaccination status

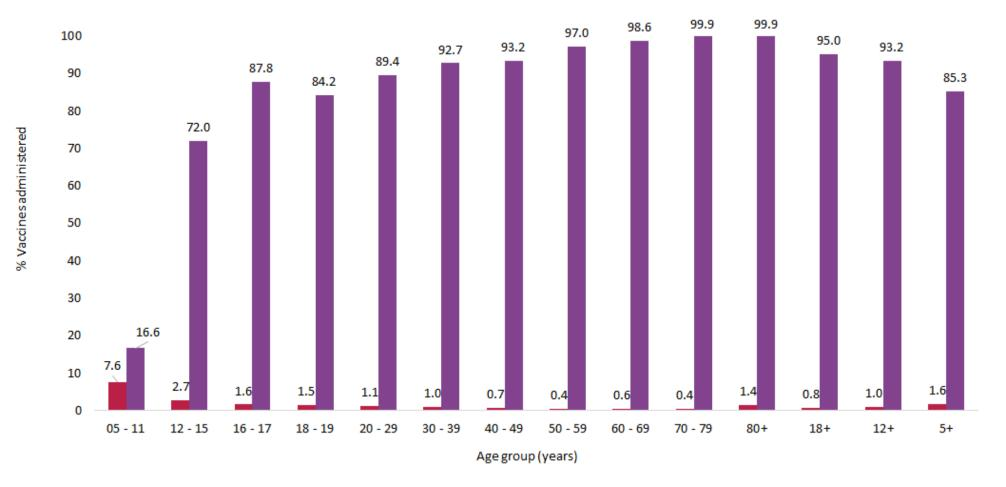


Age group	Partially vaccinated	Fully vaccinated	Additional immunocompromised dose received**	Booster dose received**
18+ years	0.8%	95.0%	3.6%	69.9%
12-17 years	2.4%	76.9%	<1%	15.3%
5-11 years	7.6%	16.6%	<1%	n/a

*Population Denominator Based on CSO/HIU 2021 April 2021/H1 estimates

**Changes to recommendations relating to age groups for whom additional/booster doses recommended since September 2021 makes interpretation of additional booster and immunocompromised doses difficult

Percentage COVID-19 vaccination uptake of 12+ years eligible population* by age group** and vaccination status



Partially vaccinated as % of population*

Fully vaccinated as % of population*

*Based on CSO/HIU 2021 April 2021/H1 estimates

**Excludes vaccinations administered where age was not reported

Note: Where calculation of estimated uptake exceeds 100% due to unidentified data quality issues, the uptake will be rounded to 99.9%

Estimated % fully vaccinated of eligible population* by county of residence** and age group

County of												40			
residence	5-11	12-15	16 - 17	18 - 19	20-29	30-39	40-49	50-59	60-69	70-79	80+	18+	12+	12-17	5+
Carlow	19.7	79.8	99.4	95.0	96.6	96.8	99.9	99.9	99.9	99.9	99.9	99.9	99.7	86.0	91.2
Cavan	10.5	66.4	86.9	82.8	89.1	90.7	91.7	92.9	97.2	99.9	99.9	93.2	90.9	72.7	81.7
Clare	15.6	76.0	90.6	85.3	94.4	99.9	94.9	98.0	97.3	99.9	99.9	97.3	95.5	80.8	87.4
Cork	19.4	78.7	92.8	91.4	92.3	96.8	96.3	99.0	99.9	99.9	99.9	97.8	96.3	83.1	88.4
Donegal	8.1	52.3	73.3	72.9	79.2	87.3	84.8	88.0	90.7	97.4	99.9	87.7	84.7	59.0	76.7
Dublin	16.9	66.6	81.1	79.1	84.2	86.8	88.9	96.3	97.4	99.9	99.9	91.2	89.5	71.1	82.4
Galway	16.9	75.5	91.1	87.2	98.2	94.6	94.9	97.3	97.7	99.9	99.9	97.1	95.5	80.4	87.3
Kerry	16.7	79.1	91.7	85.8	91.0	94.7	95.6	96.6	96.6	97.2	99.4	95.3	94.2	83.1	86.9
Kildare	18.1	75.0	91.3	87.6	88.4	96.9	95.8	98.1	99.7	99.9	99.9	96.4	94.6	80.1	85.7
Kilkenny	20.1	76.3	87.6	86.2	91.8	90.8	89.4	93.4	95.6	96.5	96.9	92.5	91.2	79.9	83.6
Laois	13.2	71.2	88.9	83.8	85.2	84.0	88.9	92.1	96.6	94.1	95.8	89.5	88.0	76.6	79.1
Leitrim	7.6	71.9	86.9	83.2	93.3	99.9	95.0	95.9	96.9	99.9	99.9	98.3	96.1	76.7	86.8
Limerick	18.6	75.5	90.7	88.0	95.9	98.8	95.7	98.9	99.8	99.9	99.9	98.6	96.9	80.3	88.9
Longford	10.1	62.9	79.7	83.4	85.4	88.6	91.7	94.7	96.0	99.9	99.9	93.4	90.6	68.1	81.5
Louth	12.2	70.6	90.6	81.7	89.8	90.7	92.7	97.7	99.9	99.9	99.9	95.3	93.3	76.8	84.3
Mayo	12.1	69.9	90.4	85.6	98.6	99.9	96.7	97.1	97.3	99.9	99.9	98.1	96.0	76.5	87.7
Meath	17.7	74.5	90.5	81.8	91.3	97.1	93.8	96.3	97.9	99.9	99.9	95.3	93.4	79.4	84.2
Monaghan	7.9	58.2	78.6	76.6	85.3	82.6	83.8	87.1	91.7	99.9	99.9	87.7	85.2	64.4	76.4
Offaly	16.7	71.9	85.4	88.7	84.5	91.4	94.8	94.8	97.4	99.2	99.9	93.5	91.6	76.2	83.5
Roscommon	13.8	74.0	91.3	84.7	99.9	97.0	95.4	94.5	98.5	97.9	99.9	96.8	95.1	79.6	86.6
Sligo	14.7	77.5	95.4	87.4	87.0	99.9	99.7	98.5	99.9	99.9	99.9	98.7	97.2	83.0	89.0
Tipperary	16.3	76.2	92.9	84.1	95.9	98.3	96.9	99.4	99.9	99.9	99.9	99.3	97.5	81.5	89.1
Waterford	17.4	75.3	91.5	91.0	98.6	99.9	99.9	99.9	99.9	99.9	99.9	99.9	99.7	80.5	91.5
Westmeath	14.3	69.2	87.6	83.2	88.7	92.9	94.6	98.6	99.9	99.9	99.9	96.3	94.1	75.0	85.5
Wexford	19.4	76.2	93.6	87.8	94.4	98.1	97.7	99.9	99.9	99.9	99.9	99.9	98.0	81.8	89.8
Wicklow	24.7	80.1	93.4	84.9	89.9	99.9	99.9	99.5	99.9	99.9	99.9	99.2	97.6	84.2	89.6
Total*	16.2	72.0	87.8	84.2	89.4	92.7	93.2	97.0	98.6	99.9	99.9	95.0	93.2	76.9	85.3

*Based on CSO/HIU 2021 April 2021/H1 estimates

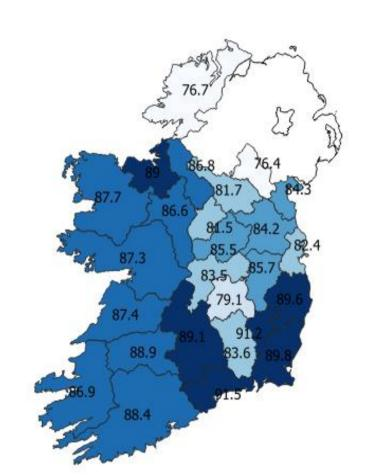
**Includes individuals resident in Northern Ireland (n=736) and where county of residence was not reported (n=1,476)

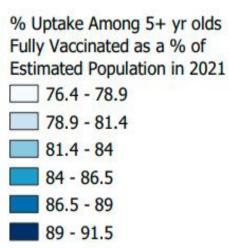
Note: Where calculation of estimated uptake exceeds 100% due to unidentified data quality issues or where the numerator exceeds the population estimate/denominator then the uptake has been rounded to 99.9%

hps

Estimated % fully vaccinated of eligible population* by county of residence**







*Based on CSO/HIU 2021 April 2021/H1 estimates **Excludes individuals resident in Northern Ireland or where county of residence was not reported

Acknowledgements



Sincere thanks to the following for providing the data for this report:

- National Immunisation Office (NIO)
- Office of the Chief Information Officer (OCIO)
- HSE Integrated Information Services (IIS) and COVAX Implementation team of Salesforce, IBM, PWC
- HSE procurement/acute hospitals/CHOs/vaccinating teams and administrators/IT staff
- HSE Health Intelligence, Strategic Planning & Transformation Unit



@hpscireland



@hpscireland



